

**Product Brochure** 

**Touch HMI Solutions** 

# TouchPAD

# **Brochure**

Vol.TouchPAD 2.03.01



AGS-TECH Inc

Phone: +1-505-550-6501 and +1-505-565-5102

Fax: +1-505-814-5778

Email: sales@agstech.net

Web: http://www.agstech.net







# **Touch HMI Solutions**

# The Best Choice for Building/Factory/Machine/Home Automation

#### Introduction



ICP DAS provides two types of touch HMI devices, the TPD series and the VPD series. The TPD series is designed for home/ building automation applications, and the VPD series is designed for factory/machine automation applications. Both have many common features, such as a high-color high-resolution touch screen, RTC, and a variety of communication interfaces, including RS-232/RS-485 and Ethernet, although each is equipped with features specifically designed for the respective target applications. For the TPD series, an external wall box can be used to help smoothly blend the TPD series device with existing decor. For the VPD series, the rubber keypad, IP-65 waterproof front panel and DIN-Rail/panel mounting are designed for harsh environments, and are especially suitable for factories.



HMIWorks is a free development tool that can be used to design SoftPLC logic ladder diagrams for TouchPAD, meaning that a single TouchPAD becomes a touch HMI device running ladder logic.



## Features

- Excellent Cost/Performance Ratio
- High-color, High-resolution Touch Screen
- Power over Ethernet (PoE)
- RS-485 (including SelfTuner)/RS-232 (3 pins)
- RTC (Real Time Clock)
- Speaker
- Rubber Keypad (for VPD Series)
- Graphical User Interface Designer

- Free Development Tool: HMIWorks
- Supports the C Language and Ladder Designer
- Supports User-defined Third-party Protocols (C Language)
- Modbus Protocol Enables Remote Control of I/O Modules and Integration with SCADA Software
- ESD Protection: 4 kV
- Waterproof Front Panel (VPD: IP65, TPD: IP40)
- Operating Temperature: -20 to +50°C (2.8" TPD: -20 to +70°C)



# Selection Guide









28: 2.8 Inches

[2.8"] **Touch Screen Size Communication Interface** Communication Interface (Form Factor) 0: RS-485 43: 4.3 Inches

0U: RS-485 + USB 3: Ethernet 3U: RS-485 + USB

+ Ethernet

0: RS-485 + USB 2: RS-485 x 2 + USB

3: RS-485/RS-232 + USB +Ethernet

(F): Flat Type

EU: For European 86 x 86 mm **Outlet Box BK: Black Case** 

TPD Model	Memory Expansion	Image Storage Capacity (1)	Communication Interface (2)	LCD	RTC	USB 1.1 (Client)	Suitable Outlet Box	Power Input (3)		
TPD-280	-	1			-	-				
TPD-280U	16 MB SDRAM/ 8 MB Flash	54 (Max.)	RS-485	2.8" TFT	Yes	Yes		+10 ~ 30 VDC		
TPD-283 TPD-283-BK	-	1	Ethernet	(Resolution 240 x 320 x 16)		240 x 320 x	-	-	OB120	PoE (48 V)
TPD-283U	16 MB SDRAM/ 8 MB Flash	54 (Max.)	RS-485 Ethernet	-	Yes	Yes		+10 ~ 30 VDC or PoE (48 V)		
TPD-430 TPD-430-EU			RS-485	4.3" TFT			United States (OB120) European 86 x 86 mm	+10 ~ 30 VDC		
TPD-433			RS-485				United States (OB120)	+10 ~ 30 VDC		
TPD-433-EU	16 MB SDRAM/		Ethernet	(Resolution			European 86 x 86 mm	or PoE (48 V)		
TPD-432F	8 MB Flash	32 (Max.)	COM1: RS-485 COM2: RS-485	480 x 272 x 16)	Yes	Yes		+10 ~ 30 VDC		
TPD-433F			COM1: RS-485 COM2: RS-232 Ethernet	,			OB140F, OB140FP	+10 ~ 30 VDC or PoE (48 V)		

The Image Storage Capacity greatly depends on the content and the size of the images. The value indicated illustrates the maximum number of full screen resolution images that can be stored on the device.
 Specifications for Communication Interface: RS-485 (Including Self-Tuner), Ethernet (10/100 Mbps)
 Specifications for Power Input: PoE (Power over Ethernet, IEEE 802.3af, Class 1, 48 V)







Form Factor 1:  $103 \times 103$  mm Panel Mount



**Touch Screen Size** 3: 3.5 Inches 4: 4.3 Inches



Communication Interface

0: RS-485

2: RS-232/RS-485 + RS-485

3: RS-232/RS-485 + RS-485 + Ethernet

(N): No Rubber Keypad

VPD Model	Memory Expansion		Communication Interface (2)	LCD	Ethernet	RTC	USB 1.1 (Client )	Expansion I/O Boards			Power Input (3)		
VPD-130			RS-232/RS-485		2 E" TET			-	Yes				
VPD-130N	16 MB		K3-232/K3-403	3.5" TFT				-	-	Front Panel: IP65	+12 ~ 48 VDC		
VPD-132	SDRAM/	54 (Max.)	COM1: RS-485 or RS-232 COM2: RS-485	(Resolution	_	Yes	Yes	Yes	Yes		+12 ~ 46 VDC		
VPD-132N	8 MB Flash	JT (Max.)		320 x 240 x 16)		163	25 125		-				
VPD-133	гіазіі				X 10)	X 10)	RJ-45 x			163	Yes		+12 ~ 48 VDC
VPD-133N						1				-		or PoE (48 V)	
VPD-142	16 MB		COM1: RS-485	4.3" TFT					Yes		+12 ~ 48 VDC		
VPD-142N	SDRAM/ 8 MB Flash	or RS-232		(Resolution	_	Yes	Yes	Yes	-	Front Panel:	+12 ~ 40 VDC		
VPD-143		32 (Max.)	COM2: RS-485 or RS-232	480 x 272	RJ-45 x	165	165	165	Yes	IP65	+12 ~ 48 VDC		
VPD-143N	ridSN		UI RS-232	x 16)	1				-		or PoE (48 V)		

(1) The Image Storage Capacity greatly depends on the content and the size of the images. The value indicated illustrates the maximum number of full screen resolution images that can be stored on the device.
(2) Specifications for Communication Interface and Ethernet: RS-485 (Including Self-Tuner), Ethernet (10/100 Base-TX)

(3) Specifications for Power Input: PoE (Power over Ethernet, IEEE 802.3af, Class 1, 48 V)



# HMIWorks - Free Development Software

# **HMIWorks**

# Development software for the TouchPAD series

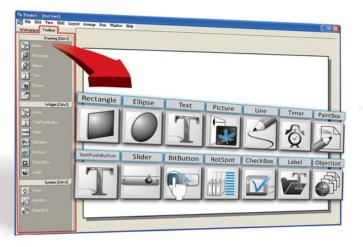


HMIWorks is a free development tool for TouchPAD series products from ICP DAS, and features a wide range of widgets, a built-in extensible graphics library, intuitive design, C programming, Ladder Diagram support, and full I/O integration, etc. When used with TouchPAD series devices, HMIWorks enables development time to be reduced and allows the design of sophisticated, cost-effective solutions for complex systems.

#### 1. Includes a wide range of widgets

#### - Reduce Development Time

A wide range of widgets are provided in the HMIWorks development tool, including Rectangle, Ellipse, Text, Picture, Line, TextPushButton, Slider, BitButton, HotSpot, CheckBox, Label, Timer, PaintBox, and ObjectList, together with the most commonly-used functions, such as drawing, event handlers, and timing control, which effectively reduces development time.



#### 2. 65536 Colors

#### - Bright and Clear

LCD touch screens are currently available in a variety of sizes, including 2.8", 3.5", and 4.3", with the resolutions for the TouchPAD series ranging from 240 x 320 x 16 to 480 x 272 x 16, which ICP DAS expects to expand in the near future.



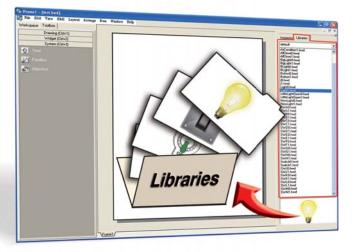
#### 3. Intuitive Design

HMIWorks provides an intuitive graphical design interface that allows users to focus on the task at hand, eliminating the need for programming and ensuring that projects can be completed easily.



#### 4. Built-in Extensible Graphics Library

HMIWorks supports basic graphics functions and provides a variety of built-in images for common situations. Custom artwork created using common painting or photo editing software packages can also be added to the library, and can be in jpg, bmp, emf, or wmf format.





#### 5. C and Ladder Diagram Programming



#### 6. Drag-and-drop Design - full integration with I/O devices (with support for third-party modules)

ICP DAS now supports a wide range of I/O devices, such as ET-7000/PET-7000 series Modbus TCP modules, M-7000 series Modbus RTU modules, I-7000 series DCON modules and user-defined third-party Modbus TCP devices. It is expected that additional I/O devices for the TouchPAD series will be supported by HMIWorks in the near future.




#### 7. Sophisticated Design Solutions

When implementing multi-room touch or multi-terminal control in a large, complex system, an ICP DAS Programmable Automation Controller (PAC) can be used as a bridge between a TouchPAD and a variety of I/O devices. Configured correctly, PACs provide incredible power and flexibility, enabling a comprehensive system to be developed that integrates the TouchPAD devices with a huge range of I/O devices.



#### 8. Cost-Effective Solutions for Complex Systems

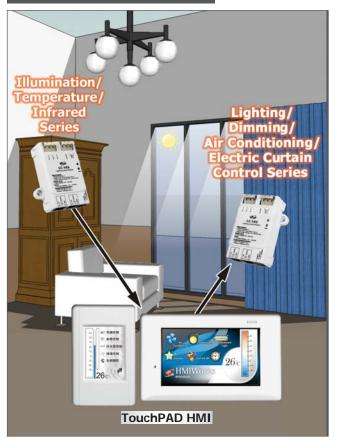
In small- and medium-sized systems, a palm-sized PAC (e.g., a  $\mu$ PAC-7186) can be connected to a TouchPAD device to construct a cost-effective solution with relatively simple functions, but at an economical price.



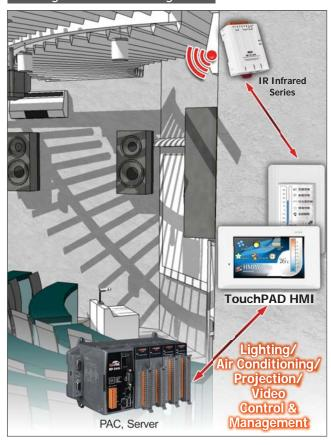


# • TPD Series Applications

#### Smart Home Automation



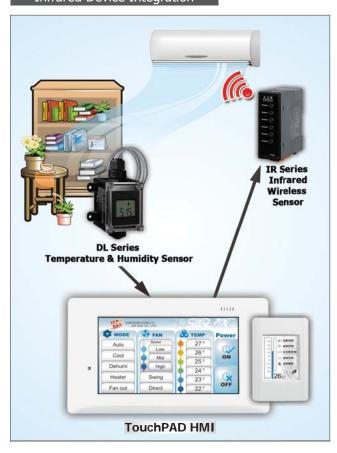
# Meeting Room Auto-management



# Security Alarm Systems



# Infrared Device Integration



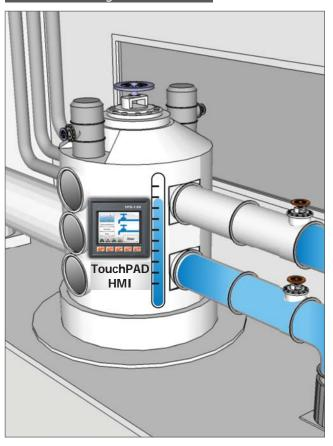


# • VPD Series Applications

# **HMI** for Small Instruments



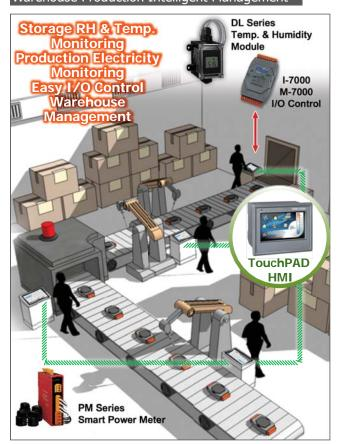
HMI on Large Machines



Factory Automation Solution



Warehouse Production Intelligent Management





## **TPD 2.8" Series**



# **TPD-280**

**TPD-280U** 



TPD-283/TPD-283-BK

TPD-283U

#### Introduction \_

The TouchPAD TPD 2.8" Series, TPD-280/TPD-280U/TPD-283/TPD-283-BK/TPD-283U, is a family of miniature touch HMI devices that are designed for building and home automation. The TPD 2.8" Series is equipped with a high-color, high-resolution TFT touch screen that matches a regular electrical wall-mount outlet. It is seamlessly integrated with a wide range of I/O modules, and provides an attractive, flexible and customizable picture frame. In short, the TouchPAD TPD 2.8" Series is the ideal choice when upgrading from a mechanical switch to an intelligent control pad.

For PLC users, HMIWorks includes the Ladder Designer development application, and for programmers, a C-language environment is provided. Importantly, learning how to create an

# Features

- Excellent Cost/Performance Ratio
- High-color, High-resolution Touch Screen
- PoE (Power over Ethernet)
- RS-485 (Including Self-Tuner)
- RTC (Real Time Clock)
- GUI Design
- Free HMIWorks Development Tool
- Supports C Language and Ladder Designer
- Supports User-defined Third-party Protocols (C Language)
- Modbus TCP/RTU Protocol
- ESD Protection: 4 kV
- Operating Temperature: -20 to +70°C





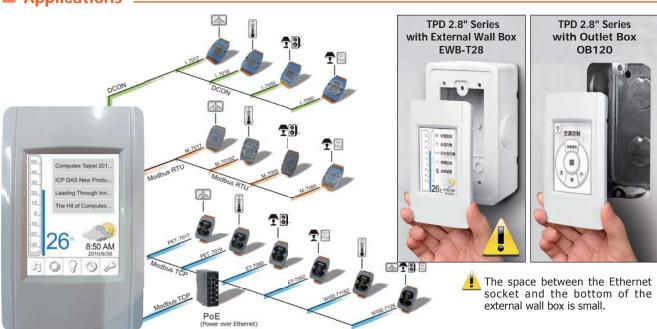






application for TouchPAD series devices using Ladder Designer takes less than 30 minutes. In addition, redundant control solutions can be easily implemented by utilizing the Ethernet functionality of the TouchPAD. With the wide variety of features provided, the TouchPAD series of touch HMI devices can be considered one of the most cost-effective HMI solutions ever seen in the market.

# **Applications**







Models	TPD-280	TPD-280U	TPD-283/TPD-283-BK	TPD-283U			
CPU Module							
CPU		32-bit	t RISC CPU				
Memory Expansion	-	16 MB SDRAM/8 MB Flash	-	16 MB SDRAM/8 MB Flash			
Real Time Clock (RTC)	-	Yes	-	Yes			
Buzzer			Yes				
Rotary Switch (0~9)			Yes				
Communication Interface							
Ethernet		-	RJ-45 x 1, 10	)/100 Base-TX			
COM1	RS-485 (inc	luding Self-Tuner)	-	RS-485 (including Self-Tuner)			
USB 1.1 Client	-	Firmware updates only	-	Firmware updates only			
MMI (Man Machine Interfa	ce)						
LCD		2.8" TFT (Resolution 240 x	320 x 16), defective pixels <	<= 3			
Backlight Life		20,0	00 hours				
Brightness		160	Cd/m2				
Touch Panel			Yes				
Reset Button			Yes				
Electrical							
Power Input Range	+10	~ 30 VDC	PoE (Power over Ethernet)	+10 ~ 30 VDC or PoE (Power over Ethernet)			
Power Consumption		1.2 W	EEE 802.3af, Class 1 (48 V)	1.2 W or IEEE 802.3af, Class 1 (48 V)			
Mechanical							
Dimensions (W x L x H)	76 mm x 119 mm x 31 mm						
Installation	Wall Mount						
Ingress Protection	Front Panel: IP40						
Environmental							
Operating Temperature	-20 ∼ +70 °C						
Storage Temperature		-30 ∼ +80 °C					
Ambient Relative Humidity		10 ~ 90% RF	H, Non-condensing				

# Ordering Information \_\_\_\_\_\_\_

TPD-280 CR	2.8" Touch HMI Device with RS-485 (RoHS)		
TPD-280U CR 2.8" Touch HMI Device with RS-485, RTC, USB (RoHS)			
TPD-283 CR	2.8" Touch HMI Device with Ethernet (RoHS)		
TPD-283-BK CR 2.8" Touch HMI Device with Ethernet, Black Case (RoHS)			
TPD-283U CR 2.8" Touch HMI Device with RS-485, Ethernet, RTC, USB (RoHS)			


# Accessories \_\_\_\_\_

CA-USB10	USB to 5P Mini-USB, 28AWG, 1.5 m
1C016	2.4 mm Screwdriver
NS-208PSE CR	Unmanaged Industrial PoE (Power over Ethernet) Ethernet Switch (RoHS)
MDR-60-24 CR	24 VDC/2.5 A, 60 W Power Supply, DIN-Rail Mountable (RoHS)

<b>9</b>	DIN-KA52F CR	24 V <sub>DC</sub> /1.04 A, 25 W Power Supply, DIN-Rail Mountable (RoHS)
	EWB-T28	External Wall Box for TPD-280/TPD-280U/TPD-283/TPD-283-BK/TPD-283U
	OB120	Outlet Box for TPD-280/TPD-280U/ TPD-283/TPD-283-BK/TPD-283U/TPD- 430/TPD-433
	EWB-T28-BK	External Wall Box for TPD-283-BK



## • TPD 4.3" Series

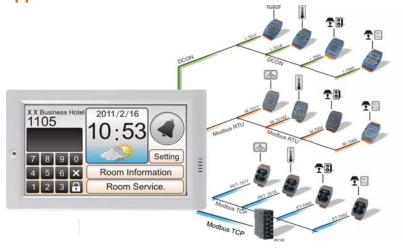


#### Introduction \_

The **TouchPAD TPD 4.3" Series**, TPD-430/TPD-430-EU/TPD-433/TPD-433-EU/TPD-432F/TPD-433F, is a family of miniature touch HMI devices that are designed for building and home automation. The TPD 2.8" Series is equipped with a high-color, high-resolution TFT touch screen that matches a regular electrical wall-mount outlet. It is seamlessly integrated with a wide range I/O modules, and provides an attractive, flexible and customizable picture frame. In short, the TouchPAD TPD 4.3" Series is the best choice when upgrading from a mechanical switch to an intelligent control pad.

For PLC users, HMIWorks includes the Ladder Designer development application, and for programmers, a C-language environment is provided. Importantly, learning how to create an application for TouchPAD series devices using Ladder Designer takes less than 30 minutes. In addition, redundant control solutions can be easily implemented by utilizing the Ethernet functionality of the TouchPAD. With the wide variety of features provided, the TouchPAD series of touch HMI devices can be considered one of the most cost-effective HMI solutions ever seen in the market.

### Applications



## Features

- PoE (Power over Ethernet) for TPD-433 series
- Excellent Cost/Performance Ratio
- High-color, High-resolution Touch Screen
- RS-485 (Including Self-Tuner)
- RTC (Real Time Clock)
- Speaker or Buzzer
- GUI Design
- Free HMIWorks Development Tool
- Supports C Language and Ladder Designer
- Modbus TCP/RTU & DCON Protocols
- Supports User-defined Third-party Protocols (C Language)
- ESD Protection: 4 kV
- Operating Temperature: -20 to +50°C















Models	TPD-430	TPD-430-EU	TPD-432F	TPD-433	TPD-433-EU	TPD-433F	
CPU Module					<u>'</u>		
CPU			32-bit R	ISC CPU			
Memory Expansion			16 MB SDRA	M/8 MB Flash			
Real Time Clock (RTC)			Y	es			
Speaker			Y	es			
Rotary Switch (0~9)			Y	es			
Communication Interfac	e						
COM1			RS-485 (includ	ling Self-Tuner)			
COM2		-	RS-485 (including Self-Tuner)		-	RS-232	
USB 1.1 Client			Firmware u	pdates only			
Ethernet		-		Yes (R	J-45 x 1, 10/100 B	ase-TX)	
MMI (Man Machine Inter	MMI (Man Machine Interface)						
LCD		4.3" TFT(R	esolution 480 X 27	2 X 16), defective	pixels <= 3		
Backlight Life			20,000	) hours			
Brightness			400 0	cd/m2			
Touch Panel			Y	es			
LED Indicator			Y	es			
Reset Button			Y	es			
Electrical							
Power Input Range		+10 ~ 30 VDC		+10 ~ 30 V <sub>DC</sub> or PoE (Power over Ethernet)			
Power Consumption		2.5 W		2.5 W or	2.5 W or IEEE 802.3af, Class 1 (48 V)		
Mechanical							
Dimensions (W x L x H) (mm)	126 x 82 x 24	126 x 92 x 29	140 x 87 x 42	126 x 82 x 24	126 x 92 x 29	140 x 87 x 42	
Installation (Suitable Outlet Box)	Wall Mount (United States, OB120)	Wall Mount (European 86 mm x 86 mm)	Wall Mount (OB140F, OB140FP)	Wall Mount (United States, OB120)	Wall Mount (European 86 mm x 86 mm)	Wall Mount (OB140F, OB140FP)	
Environmental							
Operating Temperature	-20 ~ +50 °C						
Storage Temperature	-30 ∼ +80 °C						
Ambient Relative Humidity	10 ~ 90% RH, Non-condensing						

# Ordering Information \_\_\_\_\_\_

TPD-430 CR	4.3" Touch HMI Device with RS-485, USB, RTC, Suitable for the United States OB120 Outlet Box (RoHS)
TPD-430-EU CR	4.3" Touch HMI Device with RS-485, USB, RTC, Suitable for the European 86 x 86 mm Outlet Box (RoHS)
TPD-432F CR	4.3" Touch HMI Device with RS-485 x 2, RTC, USB (RoHS)
TPD-433 CR	4.3" Touch HMI Device with Ethernet, RS-485, USB, RTC, Suitable for the United States OB120 Outlet Box (RoHS)
TPD-433-EU CR	4.3" Touch HMI Device with Ethernet, RS-485, USB, RTC, Suitable for the European 86 x 86 mm Outlet Box (RoHS)
TPD-433F CR	4.3" Touch HMI Device with Ethernet, RS-485, RS-232 (3-pin), RTC, USB (RoHS)

# Accessories \_\_\_\_\_\_

CA-USB10	USB to 5P Mini-USB, 28AWG, 1.5 m
1C016	2.4 mm Screwdriver
MDR-60-24 CR	24 VDC/2.5 A, 60 W Power Supply, DIN-Rail Mountable (RoHS)
EWB-T43F	External Wall Box for TPD-432F/TPD- 433F

EWB-T43	External Wall Box for TPD-430/TPD- 433
OB120	Outlet Box for TPD-280/TPD-280U/ TPD-283/TPD-430/TPD-433
OB140F	Outlet Box for TPD-432F/TPD-433F
OB140FP	Plastic Outlet Box for OB140FP TPD- 432F/TPD-433F



# VPD 3.5" Series





**VPD-130N** 

**VPD-130** 





VPD-132N/VPD-132

VPD-133N/VPD-133

#### ■ Features

- Excellent Cost/Performance Ratio
- High-color, High-resolution Touch Screen
- RTC (Real Time Clock)
- Serial/Ethernet Communication Ports
- Rubber Keypad (VPD-130/VPD-132/VPD-133)
- GUI Design
- Free HMIWorks Development Tool
- Supports C Language and Ladder Designer
- Modbus TCP/RTU & DCON Protocols
- Supports User-defined Third-party Protocols (C Language)
- ESD Protection: 4 kV
- Front Panel: IP65 Waterproof
- I/O Expansion Board: XV-board
- Operating Temperature: -20 to +50°C









#### **■** Introduction

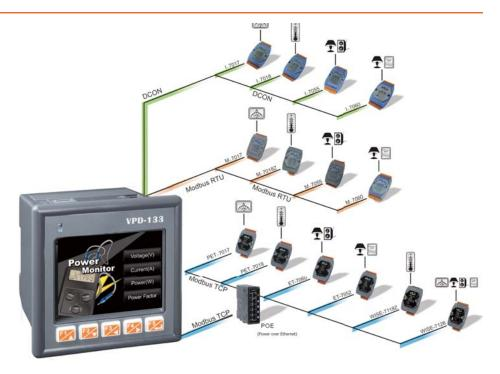
The **TouchPAD VPD 3.5" Series** is a family of industrial touch HMI devices that feature a 3.5" high-color, high-resolution LCD touch screen. By taking advantage of the touch screen capabilities, it is easy to deploy and integrate the TouchPAD VPD into a wide range of automation systems, making the systems more intuitive and efficient. Whether you are installing a new system or performing a system retrofit, the VPD series stands out for its variety of communication options, including built-in communication ports for RS-232/RS-485 and Ethernet (VPD-133/VPD-133N) interfaces, enabling seamless integration into the system and allowing users to remotely control and monitor I/O. In addition, the IP65 waterproof front panel, as well as the rubber keypad, makes the VPD series much more reliable for rugged environments.

HMIWorks is a free development application for the VPD series that combines an easy-to-use environment with powerful and intuitive programming and graphics capabilities, allowing the creation of appealing graphical interface screens in minutes. For PLC users, HMIWorks includes the Ladder Designer development application, and for programmers, a C-language environment is provided. Importantly, learning how to create an application for TouchPAD series devices using Ladder Designer takes less than 30 minutes. With the wide variety of features provided, the VPD series of touch HMI devices can be considered one of the most cost-effective HMI solutions ever seen in the

# Applications










Models	VPD-130	VPD-130N	VPD-132	VPD-132N	VPD-133	VPD-133N	
CPU Module			·				
CPU		32-bit RISC CPU					
Memory Expansion			16 MB SDRAM	4/8 MB Flash			
Real Time Clock (RTC)			Ye	es			
Buzzer			Ye	es			
Rotary Switch (0~9)			Ye	es			
Communication Int	erface						
COM1	RS-232/RS-485 inc	cluding Self-Tuner	RS-48	35 (including Self-T	uner) and RS-232 (3	3-pin)	
COM2	-			RS-485 (includ	ding Self-Tuner)		
USB 1.1 Client			Firmware up	odates only			
Ethernet	-		-		RJ-45 x 1, 10	0/100 Base-TX	
I/O Expansion							
I/O Expansion Bus	-			Yes, X	V-board		
MMI (Man Machine	Interface)						
LCD		3.5" TFT (	Resolution 240 x 32	0 x 16), defective ¡	pixels <= 3		
Backlight Life			20,000	hours			
Brightness			270 c	d/m2			
LED Indicator	Yes	-	Yes	-	Yes	-	
Touch Panel			Υe	es			
Reset Button			Υe	es			
Rubber Keypad	5 keys (Programmable)	-	5 keys (Programmable)	-	5 keys (Programmable)	-	
Electrical							
Power Input Range		+12 ~	48 VDC		+12 ~ 48	VDC or PoE	
Power Consumption		2	W		2 W or IEEE 802.	3af, Class 1 (48 V)	
Mechanical							
Dimensions	103 mm x 103 mm x 53 mm (W x L x H)						
Ingress Protection	Front Panel: IP65						
Installation	DIN-Rail Mounting and Panel Mounting						
Environmental							
Operating Temperature		-20 ~ +50 °C					
Storage Temperature		-30 ~ +80 °C					
Ambient Relative Humidity			10 ~ 90% RH, N	Non-condensing			

# Ordering Information \_\_\_\_\_\_

VPD-130 CR	3.5" Touch HMI Device with RS-232/RS-485, RTC, USB, Rubber Keypad (RoHS)
VPD-130N CR	3.5" Touch HMI Device with RS-232/RS-485, RTC, USB (RoHS)
VPD-132 CR	3.5" Touch HMI Device with RS-232/RS-485, RTC, USB, Rubber Keypad, Supports XV-board (RoHS)
VPD-132N CR	3.5" Touch HMI Device with RS-232/RS-485, RTC, USB, Supports XV-board (RoHS)
VPD-133 CR	3.5" Touch HMI Device with Ethernet, RS-232/RS-485, RTC, USB, Rubber Keypad, Supports XV-board (RoHS)
VPD-133N CR	3.5" Touch HMI Device with Ethernet, RS-232/RS-485, RTC, USB, Rubber Keypad, Supports XV-board (RoHS)

# ■ Accessories \_\_\_\_\_

310	USB to 5P Mini-USB, 28AWG, 1.5 m		
0-24 CR	24 VDC/2.5 A, 60 W Power Supply, DIN-Rail Mountable (RoHS)		
A52F CR	24 VDC/1.04 A, 25 W Power Supply, DIN-Rail Mountable (RoHS)		
nrd	The XV-board allows the VPD series to monitor/control remote I/O devices.  Note: New XV-boards that support the VPD series will be coming soon.  Contact your sales representative for details of the latest modules available.		
	DIO Board	XV107, XV107A, XV110, XV111, XV111A	
	Relay Output Board	XV116	
	Multifunction Board	XV308, XV310	
	B10 0-24 CR A52F CR ard	O-24 CR  24 VDC/2.5 A, 60 W Powe A52F CR  24 VDC/1.04 A, 25 W Powe The XV-board allows the VP Note: New XV-boards that Contact your sales represen DIO Board Relay Output Board	









## ■ Features

- Excellent Cost/Performance Ratio
- High-color, High-resolution Touch Screen
- RTC (Real Time Clock)
- Serial/Ethernet Communication Ports
- Rubber Keypad (VPD-142/VPD-143)
- GUI Design
- Free HMIWorks Development Tool
- Supports C Language and Ladder Designer
- Modbus TCP/RTU and DCON Protocols
- Supports User-defined Third-party Protocols (C Language)
- ESD Protection: 4 kV
- Front Panel: IP65 Waterproof
- I/O Expansion Board: XV-board









# **■** Introduction .

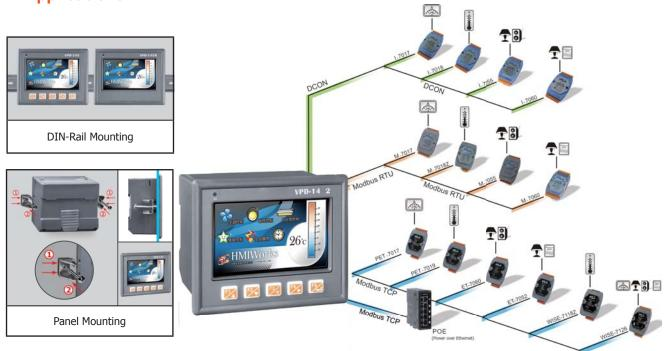
VPD-142/VPD-142N

The **TouchPAD VPD 4.3" Series** is a family of industrial touch HMI devices that feature a 4.3" high-color, high-resolution LCD touch screen. By taking advantage of the touch screen capabilities, it is easy to deploy and integrate the TouchPAD VPD into a wide range of automation systems, making the systems more intuitive and efficient. Whether you are installing a new system or performing a system retrofit, the VPD series stands out for its variety of communication options, including built-in communication ports for RS-232/RS-485 and Ethernet (VPD-143/VPD-143N) interface, enabling seamless integration into the system and allowing users to remotely control and monitor I/O. In addition, the IP65 waterproof front panel, as well as the rubber keypad, makes the VPD series more reliable for rugged environments.

VPD-143/VPD-143N

HMIWorks is a free development application for the VPD series that combines an easy-to-use environment with powerful and intuitive programming and graphics capabilities, allowing the creation of appealing graphical interface screens in minutes. For PLC users, HMIWorks includes the Ladder Designer development application, and for programmers, a C-language environment is provided. Importantly, learning how to create an application for TouchPAD series devices using Ladder Designer takes less than 30 minutes. With the wide variety of features provided, the VPD series of touch HMI devices can be considered one of the most cost-effective HMI solutions ever seen in the market.

# Applications





Models	VPD-142	VPD-142N	VPD-143	VPD-143N
CPU Module				
CPU		32-bit	RISC CPU	
Memory Expansion	16 MB SDRAM / 8 MB Flash			
Real Time Clock (RTC)		Υ	es	
Buzzer	Yes			
Rotary Switch (0~9)	Yes			
Communication Interface				
COM1	One of RS-232 (3-pin) / RS-485 (including Self-Tuner)			
COM2	One of RS-232 (3-pin) / RS-485 (including Self-Tuner)			
USB 1.1 Client	Firmware updates only			
Ethernet	- RJ-45 x 1, 10/100 Base-TX		.0/100 Base-TX	
I/O Expansion				
I/O Expansion Bus		Yes, X	V-board	
MMI (Man Machine Interf	ace)			
LCD	4.	3" TFT (Resolution 480 x 2	72 x 16), defective pixels <	:= 3
Backlight Life	20,000 hours			
Brightness	400 cd/m2			
LED Indicator	Yes	-	Yes	-
Touch Panel	Yes			
Reset Button	Yes			
Rubber Keypad	5 keys (Programmable)	-	5 keys (Programmable)	-
Electrical				
Power Input Range	+12 ~ 48 VDC			
PoE (Power over Ethernet)	- IEEE 802.3af, Class1 (48 V)		Class1 (48 V)	
Power Consumption	2.5 W			
Mechanical				
Dimensions (W x L x H)	131 mm x 105 mm x 54 mm			
Ingress Protection	Front Panel: IP65			
Installation	DIN-Rail Mounting and Panel Mounting			
Environmental				
Operating Temperature	-20 ∼ +50 °C			
Storage Temperature	-30 ∼ +80 °C			
Ambient Relative Humidity	10 ~ 90% RH, non-condensing			

# Ordering Information \_\_\_\_\_\_

VPD-142 CR	4.3" Touch HMI Device with RS-232/RS-485, RTC, USB, Rubber Keypad, Supports XV-board (RoHS)	
VPD-142N CR	4.3" Touch HMI Device with RS-232/RS-485, RTC, USB, Supports XV-board (RoHS)	
VPD-143 CR	4.3" Touch HMI Device with Ethernet, RS-232/RS-485, RTC, USB, Rubber Keypad, Supports XV-board(RoHS)	
VPD-143N CR	4.3" Touch HMI Device with Ethernet, RS-232/RS-485, RTC, USB, Supports XV-board (RoHS)	

# Accessories \_\_\_\_\_

CA-USB10	USB to 5P Mini-USB, 28AWG, 1.5 m			
MDR-60-24 CR	24 VDC/2.5 A, 60 W Power Supply, DIN-Rail Mountable (RoHS)			
DIN-KA52F CR	24 VDC/1.04 A, 25 W Power Supply, DIN-Rail Mountable (RoHS)			
XV-board	The XV-board allows the VPD series to monitor/control remote I/O devices.  Note: New XV-boards that support the VPD series will be coming soon.  Contact your sales representative for details of the latest modules available.			
	DIO Board	XV107, XV107A, XV110, XV111, XV111A		
	Relay Output Board	XV116		
HEATER OF	Multifunction Board	XV308, XV310		



